

Department of Local Government, Sport and Cultural Industries

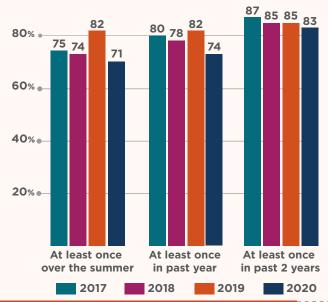
Arts and culture Western Australia 2020

Attendance at arts and cultural activities

In 2020, Western Australians continue to report **high levels of attendance at arts and cultural activities**, with 71 per cent attending arts and cultural activities over the summer months prior to the survey.

The percentage of respondents who attended or participated in at least one arts or cultural activity in the year prior to the survey decreased to 74 per cent.

83 per cent of respondents had attended or participated in an arts or cultural activity in the past two years, a slight decrease on previous years.



Access to participate in arts and cultural activities

Western Australians' access to, and participation in, arts and cultural activities has increased overall in recent years, reaching a record high index score of 68 out of 100 in 2020, up from 53 out of 100 in 2012.



Access in regional areas increased to 59 out of 100, but it was still lower than access in metropolitan areas, which increased to 71 out of 100. Peel and the Great Southern reported the highest levels of access in regional WA.

Community and individual value



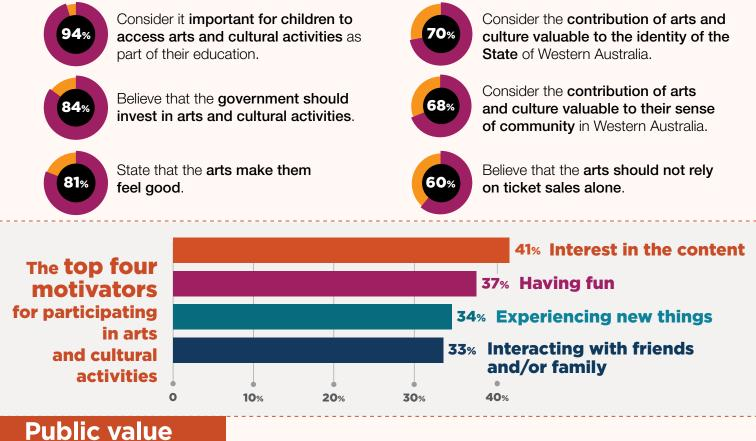
Western Australians continue to value the role arts and culture plays in their lives, and the value is increasing.

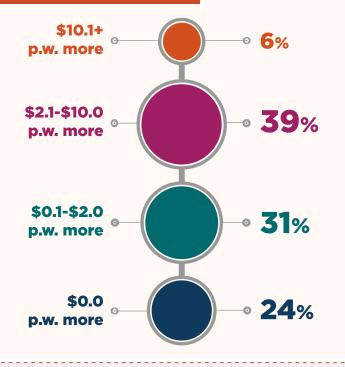
The value that respondents attributed to the role arts and culture plays in their community remained at the highest score achieved in the past 12 years providing an index score of **77 out of 100** in 2020.

The value of arts and culture to the respondents' personal lives remains relatively high and consistent over the years, reaching a high in 2019 and 2020 with an index score of **66 out of 100**.

Public attitudes

The 2020 survey highlights **positive levels of support** towards arts and culture in the community.





The Western Australian Government provides \$2.21 of public funding per person for arts and cultural activities, services and facilities per week.1

When the respondents were asked whether in their opinion this amount was 'too low', 'about right' or 'too high', 53 per cent considered this amount to be 'too low' and 37 per cent 'about right'. Only ten per cent of respondents said it was 'too high', with 16 per cent of respondents providing an 'unsure' answer.

As shown in the diagram, when the respondents were asked what amount they would be willing to pay per week to expand or increase access to arts and culture in WA: 31 per cent said they were prepared to pay up to \$2 per week more; 39 per cent said they were happy to pay between \$2 and \$10 per week more; and six per cent said they would be happy to pay over \$10 per week more. 24 per cent said they would leave funding at current levels.

¹ Calculation provided by Department of Local Government, Sport and Cultural Industries (DLGSC) and based on total Western Australian Government funding of \$114.91 per person per year towards Arts and Cultural activities as reported in the Meeting of Cultural Ministers Statistic Working Group, Cultural Funding by Government 2017-18.

Methodology - This fact sheet was compiled from a survey conducted in 2020 by Catalyse Pty Ltd on behalf of the Department of Local Government, Sport and Cultural Industries. A total of 1,385 respondents in the Perth metropolitan area (886) and regional Western Australia (499) aged 17 and over completed the online survey. To view the full survey report visit the Research hub on the DLGSC website.